

This version does not have a manual override.

A SPRING RETURN electric actuator designed for load requirements up to **445"lbs**. The actuator comes standard with two auxiliary switches (Form C), an internal low power heater, a NEMA 4X environmental rating, and in 120/230VAC or 24VAC/DC (On/Off only) supply voltages. The PA Series mechanical connections utilize an ISO5211 mounting system, size F07 with an 8 point 17mm female drive. The PA Series is offered in two different control modes....On/Off (2 position control), or Proportional (modulating control).

-30°C to +65°C

Application requirements will dictate whether to utilize a CW (clockwise spring return) or CCW (counter-clockwise spring return) model.

Spring return direction is NOT changeable and actuator must be configured for spring return direction at time of order.

Theory of Operation

Operating Range

While power is present, the actuator will respond to drive control signals depending on the model chosen.

A 2 position unit will drive until it reaches the full end of travel setting opposite the spring return direction.

A Proportional control unit will follow an analog control signal for positioning and will HOLD until a modified control signal is received. **In each of these models** a motor brake unit is utilized to HOLD the actuator in position until commanded to move OR a loss of supply voltage.

If power is lost or removed at any time, the brake is released and the mechanical spring mechanism returns the actuator to its normal (unloaded) position. Once the spring mechanism has been released, <u>the actuator will not drive under power again until all criteria are met:</u>

- a) The unit has reached its fail stop (unloaded) position,
- b) Power has been restored to the actuator.
- c) Initial Power Startup time delay has elapsed



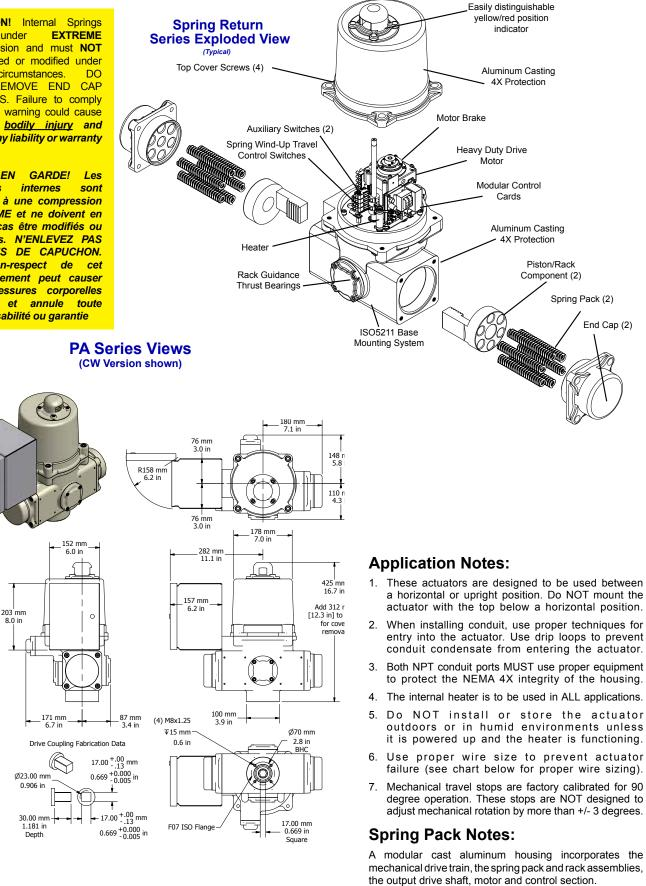
Duty cycle is defined as the ratio of run time vs. off time, and is a function of environmental conditions including ambient temperature, supply voltage and control signal stability

- * 24V units On/Off Only
- ** 3 phase solutions use a single phase transformer in a local control station to power the actuator.

PA Series Dimensional Data

CAUTION! Internal Springs under EXTREME are compression and must NOT be altered or modified under any circumstances. DO NOT REMOVE END CAP SCREWS. Failure to comply with this warning could cause severe bodily injury and voids any liability or warranty

MISE EN GARDE! Les ressorts internes sont soumis à une compression EXTRÊME et ne doivent en aucun cas être modifiés ou modifiés. N'ENLEVEZ PAS LES VIS DE CAPUCHON. Le non-respect de cet avertissement peut causer des blessures corporelles graves et annule toute responsabilité ou garantie



The spring pack is NOT field serviceable. Spring failure direction mode (CW or CCW) must be selected at time of order.

On/Off Control

On/Off (2 Position Control)

On/Off (2 Position) control is used for damper or valve applications where the requirement is for either fully open or fully closed positioning.

This actuator must drive to its end of travel opposite the spring fail position. Loss of control signal or power before reaching its end of travel will cause the unit to spring return.

- · Field Control Device may be relay contact, Switch or Triac type.
- Pilot device 10A MAX.

Actuator

Voltage Amps Wire

16

14

12

10

8

age

Auxiliary switches are rated 10A @ 250vac MAX.

Wire Sizing Chart

Terminals A-F are dry type Form C.

PA

24VAC

4.0A

65

105

160

273

407

Terminals accept 12-16ga solid/stranded wire.

and Supply (feet)

PA

120VAC

2.0A

649

1049

1604

2727

4071

PA

230VAC

1.3A

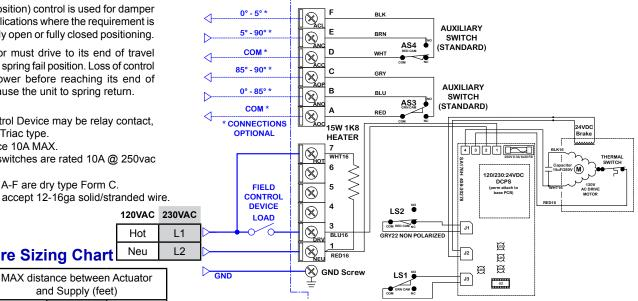
1915

3093

4731

8042

12003



Wire sizing data is provided in this table to assist in the selection of the proper wire size for ProMation PA~PDO series actuators using various wire sizes over distance. Please make sure to reference the correct voltage and do not exceed the indicated length of the wire run for each model.

Proportional Control —

Proportional Control

Proportional control is used for damper or valve applications where the requirement is for the device to follow an analog control signal to provide modulating control of the device.

The unit will accept various control signal inputs (4-20mA, 2-10vdc or 1-5vdc) and also will provide an analog feedback signal for b external signal referencing. In this scheme, the motor brake will engage any time the drive motor is NOT moving under power.

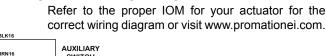
Only a loss of supply POWER will cause the spring mechanism to fail-position the actuator. However, a loss of control SIGNAL can be programmed to drive the actuator to either fully open, fully closed or to fail-inposition.

Proportional Control available for 120/230vac applications only.

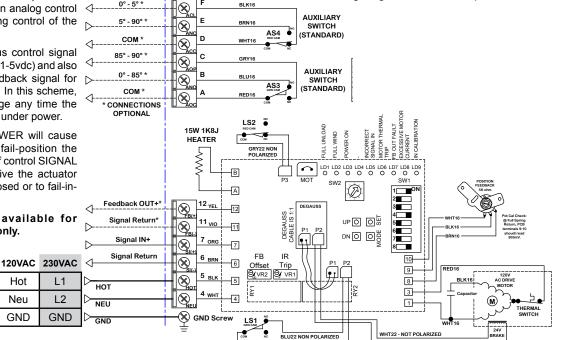
Hot

Neu

GND



SAMPLE DIAGRAMS

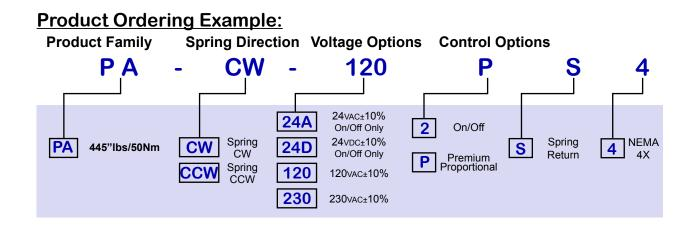




- Premium Proportional Controller Kit. Converts 2 position to proportional control.
- Cold weather auxiliary heater kit. Thermostatically controlled, On 32°F, Off at 50°F, auto reset, hermetically sealed, 24/120/230vac On/Off/Jog type actuators.
- Local Control Station offers "HAND/OFF/AUTO" Switch and OPEN/OFF/CLOSE Switch, No Indicator Lights. (See catalog for additional Local Control Stations)
- Local Control Stations (LCS) are designed to be remotely located or directly mounted to the actuator. Proportional actuators will have different options than On/Off. Available in steel, stainless, or fiberglass enclosures.

(See catalog for additional Local Control Selections)

 3 Phase models utilizing a Local Control Station housing a transformer which supplies single phase power to the actuator.



ProMation Product Line



ProMation Engineering follows a policy of continual product updates and enhancements. Our website is the best place to obtain the latest product documentation, including the wiring diagrams for these controllers. Visit us at www.promationei.com or use the QR code below to link to the site.



16138 Flight Path Drive Brooksville, FL 34604 Phone (352) 544-8436 Fax (352) 544-8439 email: sales@promationei.com

Page 4 of 4 PA Spring Return Series



Use your smart phone barcode scanner app here.